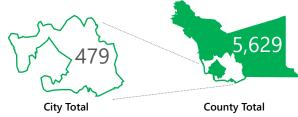
CITY OF FREMONT EVERYONE COUNTS HOMELESS POINT-IN-TIME **COUNT AND SURVEY**

Every two years, during the last 10 days of January, communities across the country conduct comprehensive counts of the local homeless populations in order to measure the prevalence of homelessness in each local Continuum of Care.

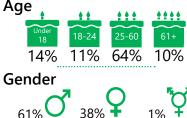
The 2017 Alameda County Point-in-Time Count was a community-wide effort conducted on January 30, 2017. In the weeks following the street count, a survey was administered to 168 unsheltered and sheltered homeless individuals in Fremont, in order to profile their experience and characteristics.

2017 Homeless Census Population



2017 Sheltered/Unsheltered Population







Race/Ethnicity



29% Latino	42% White	28% Black or African American
71% Non-Latino	20% Multi-ethnic	4% American Indian or Alaskan Native

Residence Prior to Homelessness



Length of Time in Fremont County

LESS THAN 1 YEAR	1-4 YEARS
24%	14%





84%

Unsheltered

Subpopulations



Chronically Homeless | 123 Individuals







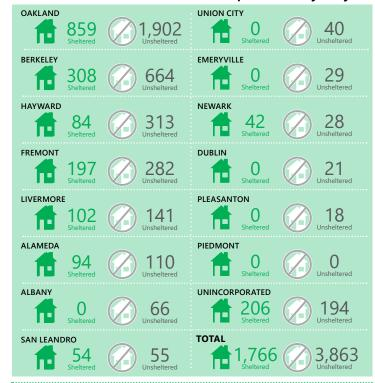


Unaccompanied Transitional Age Youth | 36 Individuals



36% system.

2017 Sheltered/Unsheltered Population by City



Household Breakdown



Single Adults | 332 Households with 359 members





Families | 46 Households with 119 members 3%



Unaccompanied Children | 1 Individual 100% Unsheltered

Foster Care



of respondents respondents have spent one or been in the foster more nights in jail/prison/ juvenile hall in the past year.

Justice System

Involvement

23%

Post K-12 Education

Unsheltered



Health Conditions

Current health conditions affecting housing stability or

not total to 100%)



Psychiatric or

emotional conditions



Chronic health

problems

23% Drug or

alcohol abuse

PTSD

20% Post-Traumatic

Stress Disorder

Physical

disability

Traumatic brain injury

AIDS/HIV related

Disabling Conditions

Respondents reported the number of condtions that limited their ability to maintain work or housing. Many reported multiple conditions.

of survey respondents reported having two disabling conditions.

of survey respondents reported having three or more disabling conditions.

First Homelessness Episode



48% 52% Yes No

% of those experiencing homelessness for the first time were homeless for one year or more

Age at First Episode of Homelessness

12% ₀₋₁₇	13% 18-24	34% 25-39
20%	18%	3%
40-49	50-64	65+

Primary Cause of Homelessness

(Top 6 Responses)

Money Issues	Substance Use Issues	Person Relationship Issues
8% Physical Health	6% Incarceration	6% Mental Health

What Might **Have Prevented** Homelessness

(Top 4 Responses)



36% 55% year or more

Not Interested in Housing

Only 6% of survey respondents said they were not interested in Independent, **Affordable Rental Housing** or Housing with Supportive Services.

Services and Assistance

of survey respondents reported receiving benefits

Services Currently Accessing

62%	45%	29%
Free meals	Emergency shelter	Health services
28% Drop-in center	13% Legal assitance	12% Mental health services

Duration of

Current Episode

of Homelessness

Reasons for Not Accessing Shelter Services (Top 6 Responses)

35% They are full	25% Bugs and germs	18% They are too far away
17% They are too crowded	17% Too many rules	13% There is nowhere to store my stuff

*Subpopulation Definitions

Chronically Homeless

An individual with a disabling condition or a family with a head of household with a disabling condition who:

- » Has been continuously homeless for 1 year or more and/or; Has experienced 4 or more episodes of
- homelessness within the past 3 years.

Veterans

Persons who have served on active duty in the Armed Forces of the United States. This does not include inactive military reserves or the National Guard unless the person was called up to active duty.

Families

9%

least one adult member (persons 18 or older) and at least one child

Unaccompanied Children

Children under the age of 18 who are homeless and living without

Transition-**Age Youth**

Young adults between the ages of 18 and 24 years

Fremont County will release a comprehensive report of The EveryOne Home 2017 Homeless Count and Survey in Summer 2017. For more information about EveryOne Home and effort to address homelessness in Alameda County please visit www.EveryOneHome.org

Source: Applied Survey Research. (2017). Alameda County Homeless Census & Survey. Watsonville, CA.